

Meeting of the Board of Directors

Monday, September 9 , 2024 at 5:00 pm

AGENDA

•	Call to Order and Remarks	5:00-5:05 pm
	 Linda McDonald, Co-Chair, Board of Directors 	
	 Consent Agenda - June Board Meeting Minutes, August Fin 	ancial Reports, Investment Sub
	Committee Report, 2023 Audit Presentation, 2023 Audit, 202	24 Calendar of Events
	 Approval of consent agenda. 	
٠	Staff Report: 2024 CIPC Data and Impact	5:05-5:20 pm
	 Yaron Kohlberg, President 	
	 Marissa Moore, Executive Director 	
٠	Board Debrief of the 2024 CIPC	5:20-5:30 pm
	 Marissa Moore, Executive Director 	
٠	Finance Committee Report	5:30-5:40 pm
	o Robin Baum, Chair	
	 Approval of 2023 Audit 	
	 Approval of Opening of Money Market Account 	
٠	Development Committee and Gala Committee	5:40-5:50 pm
	 John Herman and Paul Sequeira, Development Co-Chairs 	
	 Catherine Brulport and Regina Eisenberg, Gala Co-Chairs 	
٠	Governance Committee	5:50-5:55 pm
	 Kathleen Coleman, Chair 	
٠	Unfinished Business	5:55-6:00 pm
٠	New Business	
٠	Adjourn	6:00 pm

Take Home Trio

1. Our four CIPC medalists are already engaged in performances around the world, acting as ambassadors for Piano Cleveland and the CIPC! They will perform in Paris, Munich, Lithuania, and China over the next six months.

2. We recently hired a new PianoLab instructor, Jessica Mindlin. She will teach the Paul Dunbar lab which begins October 7. Jessica has a fun connection to the CIPC as she was a student of First Prize Winner, Margarita Shevchenko while studying at CSU!

3. Complimentary copies of the **50th anniversary book "Keys to Victory"** are available for all Board and President's Council members. Pick up your copy today to learn about the history of the CIPC! **Thank you, Debbie Neale, for your generous underwriting of this project.**

Cleveland Piano Board of Directors Meeting

June 10, 2024 5:00 pm 20600 Chagrin Boulevard, Shaker Heights, OH 44122

Attendance: Corey Knick, Herb Wainer, Zeda Blau, Jill Clark, Eric Barbato, Linda McDonald, Marissa Moore, Debbie Neale, Anne Ames, Gert Chisholm, Martha Towns, Alec Pendleton, Max Bunker, Jan Stern, Richard Schwarz, Suzanne Blaser, Ted Good, Catherine Brulport, David Dusek, Sarah Baley **Attendance on Zoom:** Mary Smith, Craig Mosier, Steve Gariepy, Cindy Resch, Beth Rankin, John Knific, Paul Sequeira, Peggy Demitrack, Robin Baum, Peta Moscowitz, Ken Neilstrum, Michael Frank

Linda Mc Donald called the meeting to order at 5:01 pm. Richard Schwarz made a motion to accept the Consent Agenda and Jan Stern seconded the motion. Motion passed.

Paul Sequiera gave a Development report. We are launching a targeted cultivation campaign to identify and reach out to potential supporters and new board members. There are many exciting events this summer so please reach out and invite your friends and neighbors to attend to build our network of contacts.

Catherine Brulport reported on the Piano Bravo Gala. The original goal was \$575k and we are now at \$607k pledges. 548 seats have been sold. The Gala will begin at 6:30 pm. Please arrive on time as we have a light timeline for the evening. Turn in any last minute invitation requests as the invitations are going out.

Zeda Blau reported that the three restaurants that have donated meals for the Jury Host Committee are Lockkeepers, L'Albatros and JoJos. If you attend these restaurants, please introduce yourself to the owner and thank them for their generosity.

Yaron Kohlberg explained the Artist Development Program and Cleveland Cleveland's international impact. Artists apply to the competition because it is an opportunity to develop themselves professionally. Yaron then showed a recording to show the events that will be included to enrich contestants at the competition. Marissa added that Yaron created a unique development through Arabella Arts. Previously we had little control over winners collaborations with fees and marketing. This new system allows us to have more control and brings our organization's name to places in new ways. Yaron then opened the conversation up to questions and several comments and questions and answers were shared. One presenter was actually already introduced by Wulf Utian. Questions included possible need for more staff, distributing information about international events and keeping winner's management fees as low as possible.

Max Bunker, one of our longest board members, commented that he is so impressed with where this has all gone since the Casadesus.

Marissa Moore announced that our new Social Media intern is Ashley Root and she has jumped right in.

Marissa then went through all the summer events and answered any questions. A new event not included in the consent agenda is on Saturday, June 29. Byeol Kim, our 2021 Third Prize Winner will perform with Ohio Contemporary Ballet at Cain Park, a partnership made possible by David Dusek and his connection. There will be an afterparty donor event at David and James' home for a \$75 donation to Ohio Contemporary Ballet.

The two Piano Cleveland Live programs this summer are free.

The Concert Truck is returning with CIPC contestants performing over the area. July 22 is a partnership event with the Cleveland Guardians. Yaron will throw out the

- opening pitch and play "Take me out to the Ball Game." Steinway is providing a piano at the game and CIPC contestants will play also. We have 100-150 tickets.
- July 28 at 6:00 is the opening ceremony at the Hannah Theatre with the Audience Prize sponsored by Cleveland Cliffs. This is a less formal event to introduce people who are not classical music people.
- August 6 & 7 is our newest and most unique events. They will be held at the Glidden House with a maximum capacity of 150. The four finalists will perform and speak for 45-60 minutes. There is currently a waitlist for tickets.

Ruth Reinhardt will be the conductor with the Cleveland Orchestra for the Concerto Final Rounds. It is the first tie we will have a female conductor. She was just named music director of the Rhode Island Philharmonic.

The 50th Anniversary book is almost completed and looks beautiful. It includes archival photos and documents, stories from all of us, our partners and past medalists. Thank you to Debbie Neale for making this book possible.

Announcements:

Dinara Klinton has been appointed to the faculty at Indiana University. Spencer Myer and Roberto Plano are also on the faculty at Indiana. Stanislav Khristenko was appointed to a job at Michigan State University. Gustav Alink invited all the board members to attend the Alink-Argerich Foundation conference sessions on August 8-9 being held at Reinberger during the CIPC. All events are live-streamed for free on our website and YouTube.

Linda asked the executive committee to stay for 5 minutes after this meeting for a Executive Session.

Linda McDonald adjourns the meeting at 5:56 pm.

Respectfully submitted by Corey Knick and Bonnie Ivancic 3:35 PM

09/03/24

Accrual Basis

Piano International Association of Northern Ohio Balance Sheet As of August 31, 2024

	Dec 31, 22	Dec 31, 23	Aug 31, 24
ASSETS			
Current Assets			
Checking/Savings			
PNC Checking	257,505	180,704	375,390
Piano Lab Money	38,120	37,676	51,836
PayPal	316	4,636	116
Total Checking/Savings	295,941	223,015	427,342
Accounts Receivable			
Accounts Receivable	143,931	161,505	65,053
Accounts Receivable Discount	(2,401)	(2,401)	(2,401)
Total Accounts Receivable	141,530	159,104	62,652
Other Current Assets			
Undeposited Funds	52,645	74,870	0
Prepaid Expenses	3,024	68,002	4,656
Total Other Current Assets	55,669	142,872	4,656
Total Current Assets	493,140	524,992	494,650
Fixed Assets			
Computer Equipment	10,997	10,997	10,997
Furniture & Fixtures	1,994	1,994	1,994
Office Equipment	16,156	16,156	16,156
Pianos	36,300	28,300	28,300
Accumulated Depreciation	(35,273)	(35,273)	(35,273)
Total Fixed Assets	30,174	22,174	22,174
Other Assets			
ROU Asset	120,695	120,695	120,695
PNC Endowment Acct			
Endowment - Money Market	62,498	46,768	36,567
Endowment - Investments	989,432	1,110,390	1,383,332
Total PNC Endowment Acct	1,051,930	1,157,157	1,419,899
PNC - Prize/Young Artists Acct			
PNC Prize Money Acct	33,868	52,925	76
PNC Young Artists Acct	14,147	2,328	6,491
Total PNC - Prize/Young Artists Acct	48,015	55,253	6,567
Total Other Assets	1,220,640	1,333,105	1,547,161
TOTAL ASSETS	1,743,954	1,880,271	2,063,985
= LIABILITIES & EQUITY			
Liabilities			
Current Liabilities			
Accounts Payable			
Accounts Payable	11,496	11,882	2,050
Total Accounts Payable	11,496	11,882	2,050
Credit Cards			
Pinacle Visa CC	0	6,643	0
PNC Visa CC	141	0,043	Ő
Total Credit Cards	141	6,643	0
		·	
Other Current Liabilities ST Lease Liability	36,980	36,980	36,980
Total Other Current Liabilities	36,980	36,980	36,980
-		·	
Total Current Liabilities	48,617	55,505	39,030

3:35 PM 09/03/24 Accrual Basis

Piano International Association of Northern Ohio Balance Sheet As of August 31, 2024

	Dec 31, 22	Dec 31, 23	Aug 31, 24
Long Term Liabilities LT Lease Liability Equipment Lease Payable	93,477	93,477 0	93,477 (539)
Total Long Term Liabilities	93,477	93,477	92,939
Total Liabilities	142,094	148,982	131,969
Equity Net Assets Unrestricted (Deficit) Operating	285,306	285,306	285,306
Total Unrestricted (Deficit)	285,306	285,306	285,306
Temporarily Restricted Permanently Restricted	243,622 1,122,886	267,042 1,122,886	143,092 1,122,886
Total Net Assets	1,651,814	1,675,234	1,551,284
Retained Earnings Net Income	33,453 (83,407)	(49,954) 106,008	56,054 324,678
Total Equity	1,601,860	1,731,288	1,932,016
TOTAL LIABILITIES & EQUITY	1,743,954	1,880,271	2,063,985

		Actu	Actu	Actı 31/	Bud	ΥТD 1/2	2, 2023 2024 Total
		2021 Actuals	2022 Actual	2023 Actual @ 12/31/23	2024 Bud.	2024 YTD @ 8/31/24	2022, 3 ytd., 2 bud. T
Cont	ributions						
	Underwriting					7,500	-
	Foundations	279,500	296,100	243,500	300,000	413,808	839,600
	Board Minimum	53,750	64,050	67,000	85,000	37,500	216,050
	Board Beyond Min	168,498	89,951	168,499	225,000	156,965	483,450
	Individuals	125,759	199,279	158,562	300,000	269,829	657,841
	Prizes	125,650	0	27,000	140,000	104,500	167,000
	Artist Development						
	Government Sources	56,170	55,555	75,420	72,700	58,031	203,675
	Covid-related	122,755	16,550				16,550
	Corporation	0	12150	16,880	16,880	26,150	45,910
	In-Kind	37,688	17,257	14,010	37,688		68,955
	Endowment Dist'n Unrestricted	17,600	20,918	21,440	21,500	21,824	63,858
	Endowment Dist'n Prizes	48,970	0		56,500	72,711	56,500
	Endowment Dist'n Young Artists +			18,020			18,020
	Virtualoso Sponsorship	0	0		-		-
	Virtualoso Prizes	0	0		-		-
	Virtualoso Donations	0	0		-		-
	Virtualoso In-Kind	0	0		-		-
Tota	l Contributions	1,036,340	771,810	810,331	1,255,268	1,168,818	2,837,409
Othe	er Income						
	Camp Income	0	0	61,967	-		61,967
	Gala Income	479,543	334,325	396,995	575,000	588,736	1,306,320
	NY Debut Packages						-
	Sponsorships	29,000	60,000	25,000	40,000	25,000	125,000
	Application Fees	0	47773	52,205			99,978
	Box Office	134,328	47,386	28,921	150,000	44,380	226,307
	Arts Connect	17,649	6,260	8,300	17,649	4,525	32,209
	Concerts and Events	0	0		1,000		1,000
	Management Fee	0	300	1,835		300	2,135
	Miscellaneous	856	1498	507	1,000	1,400	3,005
	Retail Sales	0	0			791	-
	Virtualoso box office	0	0				-
Tota	l Other Income	661,376	497,542	575,730	784,649	665,132	1,857,921
	•						
Tota	l Income	1,697,716	1,269,352	1,386,061	2,039,917	1,833,950	4,695,330

	2021 Actual:	2022 Actual	2023 Actual @ 12/31/23	2024 Bud.	2024 ҮТ D @ 8/31/24	2022, 2023 est., 2024 bud. Total
Expense						
Virtualoso Costs	0	0				
CIPC Production Costs						
Artist Development					6,412	
Audio & Video services	66,464			55,000	45,654	55,000
Guest Artists						-
Contestant Costs	19,000			30,000	13,767	30,000
Institute Housing						-
In Kind expense	23,388		14,010	23,388		37,398
Jury Costs	61,508		1,608	110,000	76,798	111,608
Opening Ceremonies	16,739			-	19,369	-
Orchestra/Conductor	194,714			240,000	186,344	240,000
Finals Streaming	105,672			100,000	85,039	100,000
Other Competition Prod. Costs	14,934			17,000	12,111	17,000
Practice Space	0				2,000	-
Prizes, Cash	190,444		(888)	190,444	161,500	189,556
ARTIST DEVELOPMENT						-
Quartet/Chamber	16,064			9,000		9,000
Selection Process	0			13,600	13,216	13,600
Social Competiton Events	14,119			20,000	32,562	20,000
Ticket Expense	81,300			81,300	158	81,300
Transcriptions				8,000	3,000	8,000
Venue & Valet Costs	28,724			30,000	50,302	30,000
Winners Expense	8298		-	8,000	10,000	8,000
Paris				7,500	4,676	7,500
Total CIPC Production Costs	841,368	4,603	14,730	943,232	722,908	957,962

	2021 Actuá	2022 Actua	2023 Actual @ 12/31/23	2024 Bud.	2024 YTD @ 8/31/24	2022, 2023 est., 2024 bud. Total
Office Costs			-			· · · · ·
Interest expense - Capital Lease	9		-			-
Bad Debt Expense	1,450		-	-		-
Office Rental, Utilities	32,563	42,220	39,865	44,500	28,588	126,585
Equipment & Supplies	29,347	29,468	25,238	30,000	23,034	84,706
Insurance	5,801	5,798	7,424	9,400	6,998	22,622
Federation & Other Dues	6,645	6,835	8,138	8,000	5,000	22,973
Credit Card Fees	6,540	14,195	17,703	9,000	5,382	40,898
Interest on PNC LOC	0	0	-	-		-
Bank Fees	3,828	1,636	2,227	4,000	1,901	7,863
Miscellaneous	0			-		-
Parking	157	39	213	200	841	452
Depreciation Expense	5572	10801	-	6,000		16,801
Total Office Costs	91,912	110,992	100,808	111,100	71,744	322,900
Payroll & Professional Fees Administrative Salaries & Wages Bonuses	392,997	396,154 5,000	452,317 -	536,000	356,084	1,384,471 5,000
ArtsConnect Artist Fee	18,249	13,017	-	-	-	13,017
Independent Contractors	13,150	375	6,340	8,000	27,048	14,715
Accounting	19,269	20,406	26,576	24,000	19,550	70,982
Payroll Taxes	27,062	28,043	30,482	36,000	27,595	94,525
Benefits	13,917	4,925		-	2,655	4,925
Health Insurance	3,601	7,447	11,870	15,000	14,870	34,317
Payroll Service Fees	2,598	1,853	2,787	2,000	1,679	6,640
Legal Fees	0	400	22,128	-	72	22,528
Staff Education	0	10751	280	2,500	3,950	13,531
Total Payroll & Professional Fees Promotional	490,843	488,371	552,780	623,500	453,503	1,664,651
Advertising	28,789	21,912	30,656	80,000	51,746	132,568
Print & Design	70,462	81,455	73,165	85,000	96,859	239,620
Web Related	22,092	17,715	27,488	35,000	16,378	80,203
Postage	7,133	3,637	4,030	8,000	4,102	15,667
Travel	1,450	8,191	6,862	8,000	10,391	23,053
Hospitality	7,587	8,472	9,947	8,000	9,389	26,419
Other Promotional	0	400	-			400
Total Promotional	137,513	141,782	152,148	224,000	188,865	517,930

		2021 Actuals	2022 Actual	2023 Actual @ 12/31/23	2024 Bud.	2024 YTD @ 8/31/24	2022, 2023 est., 2024 bud. Total
Non-C	Competition Expenses						
(Camp Costs	0	0	-			-
F	undraising costs		0	14,478	5,000	23,353	19,478
F	estival	0	120,154				120,154
(Gala Costs	118,385	127,112	98,366	115,000	163,448	340,478
E	Education	14,609	41,121	53,318	45,000	67,197	139,439
0	Concerts & Events	20,902	54,707	35,896	35,000	32,309	125,603
F	Piano Flicks	4,808	0				-
1	Non-Competition InKind	0	0				-
1	NY Debut	0	40580				40,580
١	/enue & Valet Costs	0	0				-
F	Retail for Resale	0	0				-
5	Social Events		8981	6,848	5,000	-	20,829
5	Strrategic Planning		0	36,500			36,500
Total	Non-Competition Expenses	158,704	392,655	245,406	205,000	286,307	843,061
Young	Artists CIPC Production Costs						
14	Audio & Video Services			53,166			53,166
2 0	Chamber			8,350			8,350
3 (Contestant Costs			15,583			15,583
4 (Guest Artists			10,000			10,000
5 I	nstitute Housing			51,419			51,419
6 J	ury Costs			70,424			70,424
7 (Drchestra/Conductor			55,300			55,300
8 F	Prizes expense			32,000			32,000
9 9	Selection Process			5,000			5,000
10 5	Social Competition Events			4,268			4,268
11	Ticket Expense			4,300			4,300
12 1	- ranscriptions			2,377			2,377
13 1	uning and Medals			86			86
14	/enue & Valet Costs			14,374			14,374
Total	Young Artists CIPC Production Costs	0	0	326,647	-	-	326,647
Total	Expense	1,720,340	1,138,403	1,392,519	2,106,832	1,723,327	4,633,151
Net In	icome	-22,624	130,949	(6,458)	(66,915)	110,623	62,179
	Popus pool based on 2 vs pot				22 500		
	Bonus pool based on 3-yr net net income after bonus				22,500		39,679

3:34 PM

09/03/24

Accrual Basis

	Jan - Dec 22	Jan - Dec 23	Jan - Aug 24
Ordinary Income/Expense			
Income			
Contributions			
Underwriting	0	0	7,500
Foundations	296,100	243,500	413,808
Board Giving			
Board Minimum	64,050	67,000	37,500
Board Beyond	89,951	168,499	156,965
-		235,499	194,465
Total Board Giving			-
Individuals	199,279	158,562	269,829
Prizes	0	27,000	104,500
Government Sources	55,555	75,420	58,031
Covid-related	16,550	0	0
	12,150	16,880	26,150
Corporation		,	-
In-Kind	17,257	14,010	0
Endowment Dist. Unrestricted	20,918	21,440	21,824
Endowment Dist. Prizes	0	0	72,711
Endowment Dist. Young Artists	0	18,020	0
Total Contributions	771,809	810,331	1,168,818
Other Income			
Camp Income	0	61,967	0
Gala Income	334,325	396,995	588,736
Sponsorships	60,000	25,000	25,000
Application Fees	47,773	52,205	0
Box Office	47,386	28,921	44,380
ArtsConnect	6,260	8,300	4,525
	300	1,835	300
Management Fee			
Advertising revenue	0	35	0
Miscellaneous	1,498	473	1,400
Retail Sales	0	0	791
Total Other Income	497,541	575,730	665,132
Total Income	1,269,351	1,386,061	1,833,951
Gross Profit	1,269,351	1,386,061	1,833,951
Expense			
Competition Production Costs			
Artist Development	0	0	6,412
Audio and Video Services	0	0	45,654
Contestant Room, Board, transpo	0	0	13,767
In-Kind expense	0	14,010	0
Jury Room Board & Fees	0	1,608	76,798
Opening Ceremony	0	0	19,369
Orchestra & Conductor	0	0	186,344
Finals Streaming	0	ő	85,039
	(75)	0	
Other Competition Prod. Costs			12,111
Practice Space	0	0	2,000
Prizes, cash	0	(888)	161,500
Selection Process	0	0	13,216
Social Competition Events	0	0	32,562
Ticket Expense	928	0	158
Transcriptions	0	0	3,000
Venue	0	0	50,302
Winners Expense	3,750	0	10,000
Paris	0	0	4,676
Total Competition Production Costs	4,603	14,730	722,908

3:34 PM 09/03/24

Accrual Basis

	Jan - Dec 22	Jan - Dec 23	Jan - Aug 24
Office Costs			
Operating Lease Expense	36,530	0	0
Office Rental, Utilities	5,690	39.865	28,588
Equipment & Supplies	29,468	25,238	23,034
Insurance	5,798	7,424	6,998
Federation & Other Dues		-	-
	6,835	8,138	5,000
Credit Card Fees	14,195	17,703	5,382
Bank Fees	1,636	2,227	1,901
Miscellaneous	0	80	0
Parking	39	135	841
Depreciation Expense	10,801	0	0
Total Office Costs	110,993	100,808	71,745
Payroll & Professional Fees			
Administrative Salaries & Wages	401,154	451,927	356,084
ArtsConnect Artist Fee	13,017	0	0
Independent Contractors	375	6,340	27,048
Accounting	20,406	26,576	19,550
Payroll Taxes	28,043	30,872	27,595
Benefits	4,925	00,072	2,655
			-
Health Insurance	7,447	11,870	14,870
Payroll Service Fees	1,853	2,787	1,679
Legal Fees	400	22,128	72
Staff Education	10,751	280	3,950
Total Payroll & Professional Fees	488,371	552,781	453,503
Promotional			
Advertising	21,912	30,656	51,746
Print & Design	81,455	73,165	96,859
Web-related	17,715	27,488	16,378
Postage	3,637	4,030	4,102
Travel	8,191	6,862	10,391
	8,472	9,947	9,389
Hospitality Promotional Media	400	9,947	9,369
Total Promotional	141,783	152,148	188,866
Non-Competition Expenses			
Festival	120,154	0	0
Fundraising	0	14,478	23,353
Gala Costs	127,112	98,366	163,448
	*	-	
Education/Outreach	41,121	53,318	67,197
Concerts and Events	54,707	35,896	32,309
PianoFlicks	0	0	0
NY Debut	40,580	0	0
Social Events	8,981	6,848	0
Stratetic Planning	0	36,500	0
Total Non-Competition Expenses	392,655	245,406	286,308
Youth Competition and Institute			
Audio and Video	0	53,166	0
Chamber	0	8,350	0
Contestant costs	0	15,583	0
Guest Artists	0	10,000	0
Institute Housing	0	51,419	0
Jury Costs	0	70,424	0
Orchestra/Conductor	0	55,300	0
		-	
Prizes expense	0	32,000	0
	0	5,000	0
Selection Process	<u>_</u>	,	
Social Events	0	4,268	0
	0 0 0	4,268 4,300 2,377	0 0 0

3:34 PM

09/03/24

Accrual Basis

Piano International Association of Northern Ohio Profit & Loss January 2022 through August 2024

	Jan - Dec 22	Jan - Dec 23	Jan - Aug 24
Tuning and Medals Venue and Valet	0 0	86 14,374	0 0
Total Youth Competition and Institute	0	326,646	0
Total Expense	1,138,404	1,392,519	1,723,329
Net Ordinary Income	130,947	(6,457)	110,622
Other Income/Expense Other Income Endowment Fund Activity Distribution Prizes Distribution Unrestricted	0 (20,918)	0 (21,440)	(72,711) (21,824)
Distribution Young Artists Endowment Gifts	0 1,000	(18,020) 0	0 180,000
Endowment Management Fees Interest/Dividend Income Investment Gains & Losses	(6,856) 38,462 (226,042)	(7,446) 34,809 124,562	(6,600) 11,961 123,230
Total Endowment Fund Activity	(214,354)	112,465	214,056
Total Other Income	(214,354)	112,465	214,056
Net Other Income	(214,354)	112,465	214,056
Net Income	(83,407)	106,008	324,678

3:34 PM

09/03/24

Accrual Basis

	TOTAL
Ordinary Income/Expense	
Income Contributions	
Underwriting Foundations	7,500 953,408
Board Giving	,
Board Minimum Board Beyond	168,550 415,415
Total Board Giving	583,965
Individuals Prizes	627,670 131,500
Government Sources Covid-related Corporation In-Kind Endowment Dist. Unrestricted Endowment Dist. Prizes Endowment Dist. Young Artists	189,006 16,550 55,180 31,267 64,182 72,711 18,020
Total Contributions	2,750,959
	2,100,000
Other Income Camp Income Gala Income	61,967 1,320,056
Sponsorships Application Fees Box Office ArtsConnect Management Fee Advertising revenue Miscellaneous Retail Sales	110,000 99,977 120,687 19,085 2,435 35 3,370 791
Total Other Income	1,738,404
Total Income	4,489,363
Gross Profit	4,489,363
Expense Competition Production Costs Artist Development	6,412
Audio and Video Services Contestant Room, Board, transpo In-Kind expense	45,654 13,767 14,010
Jury Room Board & Fees Opening Ceremony Orchestra & Conductor	78,406 19,369 186,344
Finals Streaming Other Competition Prod. Costs Practice Space	85,039 12,036 2,000
Prizes, cash Selection Process Social Competition Events	160,612 13,216 32,562
Ticket Expense Transcriptions Venue	1,086 3,000 50,302
Winners Expense	13,750
Paris	4,676
Total Competition Production Costs	742,241

3:34 PM 09/03/24

Accrual Basis

	TOTAL
Office Costs	
Operating Lease Expense	36,530
Office Rental, Utilities	74,143
Equipment & Supplies	77,739
Insurance	20,221
Federation & Other Dues	19,973
Credit Card Fees	37,279
Bank Fees	5,764
Miscellaneous	80
Parking	1,014
Depreciation Expense	10,801
Total Office Costs	283,545
Payroll & Professional Fees	
Administrative Salaries & Wages	1,209,164
ArtsConnect Artist Fee	13,017
Independent Contractors	33,763
Accounting	66,533
Payroll Taxes	86,511
Benefits	7,580
Health Insurance	-
	34,187
Payroll Service Fees	6,318
Legal Fees	22,600
Staff Education	14,981
Total Payroll & Professional Fees	1,494,654
Promotional	
Advertising	104,314
Print & Design	251,479
Web-related	61,580
Postage	11,769
Travel	25,444
Hospitality	27,809
Promotional Media	400
Total Promotional	482,796
Non-Competition Expenses	
Festival	120,154
Fundraising	37,831
Gala Costs	388,927
Education/Outreach	161,635
Concerts and Events	122,912
	,
PianoFlicks	0
NY Debut	40,580
Social Events	15,829
Stratetic Planning	36,500
Total Non-Competition Expenses	924,368
Youth Competition and Institute	
Audio and Video	53,166
Chamber	8,350
Contestant costs	15,583
Guest Artists	10,000
Institute Housing	51,419
Jury Costs	70,424
Orchestra/Conductor	55,300
	-
Prizes expense	32,000
Selection Process	5,000
Social Events	4,268
Ticket expense	4,300
Transcriptions	2,377
-	

3:34 PM

09/03/24

Accrual Basis

	TOTAL	
Tuning and Medals Venue and Valet	86 14,374	
Total Youth Competition and Institute	326,646	
Total Expense	4,254,251	
Net Ordinary Income	235,112	
Other Income/Expense Other Income Endowment Fund Activity Distribution Prizes Distribution Unrestricted Distribution Young Artists Endowment Gifts Endowment Management Fees Interest/Dividend Income Investment Gains & Losses	(72,711) (64,182) (18,020) 181,000 (20,902) 85,232 21,750	
Total Endowment Fund Activity	112,166	
Total Other Income	112,166	
Net Other Income	112,166	
Net Income	347,278	

Piano Cleveland Investment Sub-Committee Meeting Notes July 17, 2024

Present: Linda McDonald, Robin Baum, Beth Rankin, Ken Nilsestuen, Marissa Moore, Leslie Dumm,

Colby Krahe and Lucas Goode.

Robin called the meeting to order at 3:35 pm.

PNC REPORT June 30, 2024 Investment report – presented by Lucas Good and Colby Krahe.

Before Colby and Luca began their presentation, Robin inquired as to their thoughts regarding on the Federal Reserve's expected interest rate cuts in September and December 2024.

Colby indicated that PNC felt these cuts would remain data dependent and that they expected the potential cuts every other meeting in the 2025 calendar year for what is expected to be a total cut of 1.25%.

Colby reported that through yesterday's close (7.16.24), the value of the portfolio was \$1,410,646 which included additional deposits of \$180,000. Total balance is up from \$1, 191,455 on June 30th which represents an 3% gain net of additional deposits.

Snapshot is at market highs, in the policy ranges. Slightly overweight equities large cap in particular. This have worked out in our favor. Slight underweight in Fixed income and Alternatives. Liquid cash offsets underweight in Fixed income currently earning 5.25%.

MANAGER CHANGES

Because of a slight overweight toward growth, PNC sold out of the Hennessey Focus Fund, Allspring Special Midcap Growth and Transamerica Small Cap Growth Funds. Looking to accomplish less tracking error, neutral principal, and more similar risk profile by replacing these with Core Principle and Harbor on the midcap side and Meridian on the small cap side. These changes are active management options that increase the cost of by approximately two (2) basis points, but that because PNC's fee schedule with Piano Cleveland calls for payment of the greater of \$7,500 or fifty (50) basis points, we were still below the threshold.

Ken then inquired about whether we should be concerned about the liquid cash account or the Fixed income holdings due to expected rate cuts. Colby explained that the prize money for the Competition had already been withdrawn in January 2024, so he was not concerned. He also indicated that the fixed income portfolio had built-in the expected rate reductions in prior quarters and would continue to rebalance as notes came due.

Colby then turned the presentation of Piano Cleveland's actual results over to Lucas.

PERFORMANCE

Total Gross Portfolio performance 1.08% QTD and 7.52% YTD Compared to the Policy Benchmark of 1.15% QTD and 7.03% YTD.

Colby then explained that the S&P 500 has increased 24.56% over the past year and that of the increase 75% of it is attributed to the Mag 7 stocks: Alphabet, Amazon, Apple, Meta Platforms, Microsoft, NVDIA and Tesla.

He also indicated that five of the Mag 7 known as the Fab 5, Alphabet, Amazon, Apple, Meta, Microsoft and NVDIA, were down 2% in the last week. This decrease is highly magnified due to the concentration of these holdings. He also reassured everyone that this was an expected correction that they had been anticipating.

Robin thanked Colby and Lucas for their excellent report and expressed appreciation for the increased interest in the Piano Cleveland relationship, including Colby and Lucas's commitment to attending the Bravo Gala buying tickets with funds from their own pockets! Robin thanked both of them for their commitment to Piano Cleveland. PNC representatives then left the call.

NEW BUSINESS/OLD BUSINESS

None noted.

Robin ended the meeting at 4:20pm.



PRESENTATION TO PIANO CLEVELAND FINANCE COMMITTEE



SUMMARY OF THE AUDITOR'S REPORT, ETC.

- Unmodified opinion on the financial statements
- No letter on internal control deficiencies (or management letter addressing other matters) was needed
 - No material weaknesses in internal controls identified
 - No significant deficiencies in internal controls identified
 - No other matters on internal controls or operating efficiencies identified (see later slide for status update on prior year findings related to "other matters")



FINANCIAL STATEMENT INFORMATION -CHANGES IN ASSETS

Account	December 31, 2023	December 31, 2022	Change
Cash and cash equivalents	\$353,139	\$396,601	\$(43,462)
Unconditional promises to give, net	\$160,295	\$141,530	18,765
Investments – endowment fund	\$1,157,157	\$1,051,930	105,227
Prepaid expenses and deposits	\$69,102	\$3,025	66,077
Property and equipment, net	\$12,389	\$30,174	(17,785)
Operating lease right-of-use asset	\$85,686	\$120,695	(35,009)
Total Assets	\$1,837,768	\$1,743,955	\$93,813



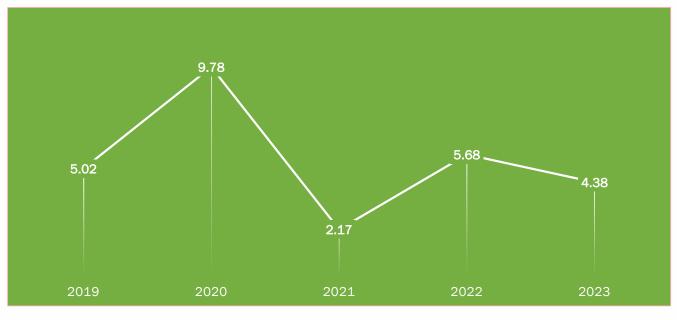
FINANCIAL STATEMENT INFORMATION -CHANGES IN LIABILITIES

Account	December 31, 2023	December 31, 2022	Change
Accounts payable	\$25,250	\$11,637	\$13,613
Operating lease liabilities	\$93,477	\$130,457	(36,980)
Total Liabilities	\$118,727	\$142,094	\$(23,367)



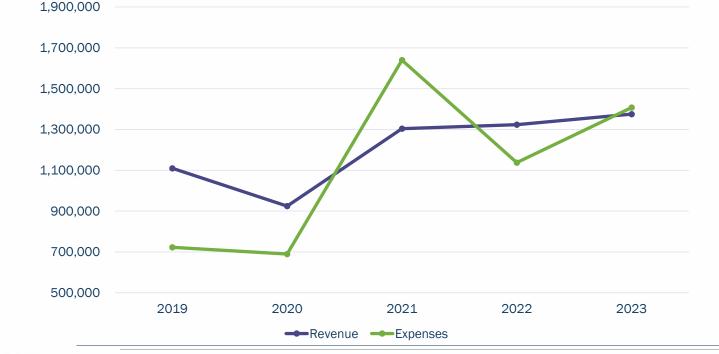
FINANCIAL STATEMENT INFORMATION -DEFENSIVE INTERVAL

Months of expenses that the Organization can cover with cash and receivables on hand



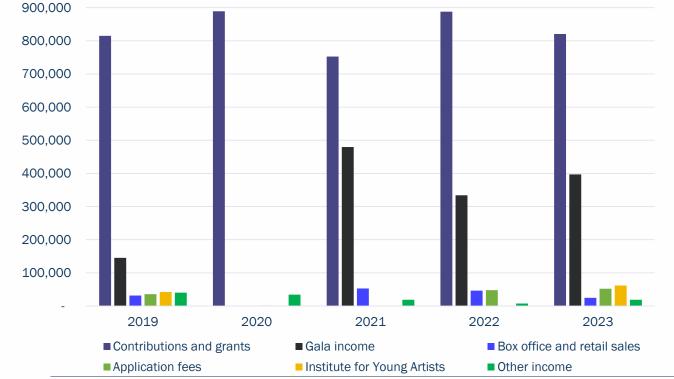


FINANCIAL STATEMENT INFORMATION -STATEMENT OF ACTIVITIES





FINANCIAL STATEMENT INFORMATION -REVENUE SOURCES





FINANCIAL STATEMENT INFORMATION -REVENUE SOURCES (EXCLUDING CONTRIBUTIONS AND GALA INCOME)



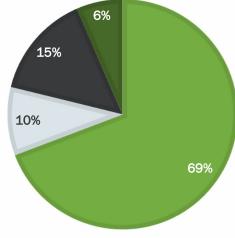


ALLOCATION OF EXPENSES

2023 Program Management and General Fundraising Costs of Direct Benefits to Donors Cost 10% 10% 10%

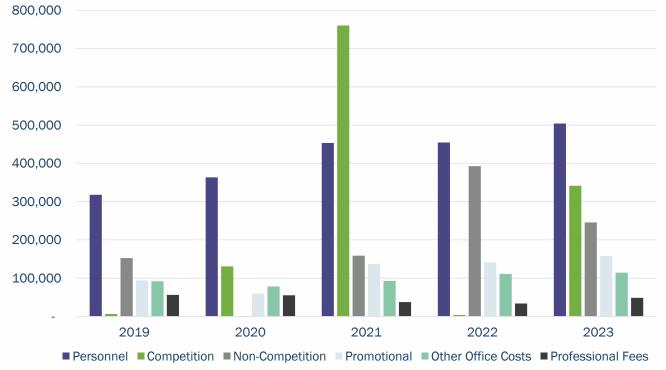
2022

- Program
 Management and General
 Fundraising
- Costs of Direct Benefits to Donors





STATEMENT OF FUNCTIONAL EXPENSE NATURAL CLASSES





NEW AND/OR SIGNIFICANT FOOTNOTES

- Note 1 Nature of Activities and Summary of Significant Accounting Policies
- Note 7 Net Assets with Donor Restrictions
- Note 8 Endowment Funds
- Note 13 Liquidity



COMMUNICATION TO FINANCE COMMITTEE

- No significant difficulties in performing the audit
- No uncorrected misstatements
- No disagreements with management
- Audit adjustments
- Significant estimates and disclosures



OTHER ITEMS

- Status of corrective action on prior year findings related to "other matters"
- Completion of ERS Form
- Form 990
- Discussion of other items
 - Gift in 2024 to the Prize Endowment



2024 BOARD & COMMITTEE MEETINGS

JANUARY	FEBRUARY	MARCH	APRIL
Jan. 2: Piano Cleveland Golden Florida Tour, Palm Beach Gardens, 5:00 PM Jan. 4: Piano Cleveland Golden Florida Tour, Naples, 6:00 PM Jan. 8: Governance Committee, 3:30 PM Jan. 8: Executive Committee, 5:00 PM Jan. 17: Piano Cleveland Live at Boss Dog Brewing, 6:00 PM Jan. 22; Yaron Kohlberg solo recital, 7:00 PM at the Baldwin Wallace Conservatory Jan. 31: Finance Committee, 3:30 PM	Feb. 5: Audience Committee, 5:00 PM Feb. 8: Piano Cleveland Golden Florida Tour, Sarasota, 5:00 PM Feb. 10: Piano Cleveland Golden Florida Tour, Vero Beach, 4:00 PM Feb. 11: Piano Cleveland Golden Florida Tour, Boca Raton, 11:30 AM Feb. 12: Governance Committee, 3:30 PM Feb. 12: Board of Directors, 5:00 PM Feb 17: Partnership Event with Les Delices featuring Dror Biran, 1997 CIPC Fourth Prize Winner, 3:00 PM at Heights Theatre	Mar. 4: Audience Committee, 5:00 PM Mar. 9: Corey Knick with the Cleveland Repertory Orchestra, 7:00 PM at Disciples Christian Church Mar. 11: Governance Committee, 3:30 PM Mar. 11: Executive Committee, 5:00 PM Mar. 19: Lunchtime Concert at CMA with Yaron Kohlberg, 12:00 PM Mar. 20: Partnership performance with Cleveland School of the Arts Mar. 27-29: CIPC First Round at Baldwin Wallace Mar. 27: Piano Cleveland Live with the CIPC First Round Jury at Happy Dog, 6:00 PM	April 1-5: CIPC First Round at the Salle Cortot, Paris Apr. 15: Governance Committee, 3:30 PM Apr. 15: Board of Directors, 5:00 PM Apr. 16: Lunchtime Concert at CMA with Antonio Pompa-Baldi 1999 CIPC Mixon First Prize Winner, 12:00 PM Apr. 17: Education Committee, 12:00 PM Apr. 17: Investment Committee, 3:30 PM
MAY	JUNE	JULY	AUGUST
May 1: Finance Committee, 3:30 PM May 13: Governance Committee, 3:30 PM May 13: Executive Committee, 5:00 PM May 20: Development Committee, 5:00 PM May 21: Lunchtime Concert at CMA with Chu-Fang Huang, 2005 CIPC Mixon First Prize Winner May 22: Piano Cleveland Live with Chu- Fang Huang, Forest City Brewing, 6:00 PM May 28: Gala Invitations Signing, 3:00 PM	June 10: Governance Committee, 3:30 PM June 10: Board of Directors, 5:00 PM June 29: Byeol Kim, 2021 Third Prize Winner, with Ohio Contemporary Ballet, Cain Park, 8:00 PM	July 8: Governance Committee, 3:30 PM July 8: Executive Committee, 5:00 PM July 12: PC Live @ Crocker Park, 6:30 PM July 15: Development Committee, 5:00 PM July 17: Education Committee, 12:00 PM July 17: Investment Committee, 3:30 PM July 17: Investment Committee, 3:30 PM July 18: Martín García García at Heights Theatre, 7PM July 19: PC Live @ Van Aken, 5:30 PM July 21-27: The Concert Truck July 28-August 10: 2024 Cleveland International Piano Competition	July 28-August 10: 2024 Cleveland International Piano Competition Aug. 11: Bravo Piano Gala Aug. 28: Finance Committee, 3:30 PM
SEPTEMBER	OCTOBER	NOVEMBER	DECEMBER
Sept. 9: Governance Committee, 3:30 PM Sept. 9: Board of Directors, 5:00 PM	Oct. 16: Education Committee, 12:00 PM Oct. 16: Investment Committee, 3:30 PM Oct. 21: Governance Committee, 3:30 PM Oct. 21: Executive Committee, 5:00 PM Oct. 30: Finance Committee, 3:30 PM	Nov. 11: Governance Committee, 3:30 PM Nov. 11: Annual Meeting, 5:00 PM	